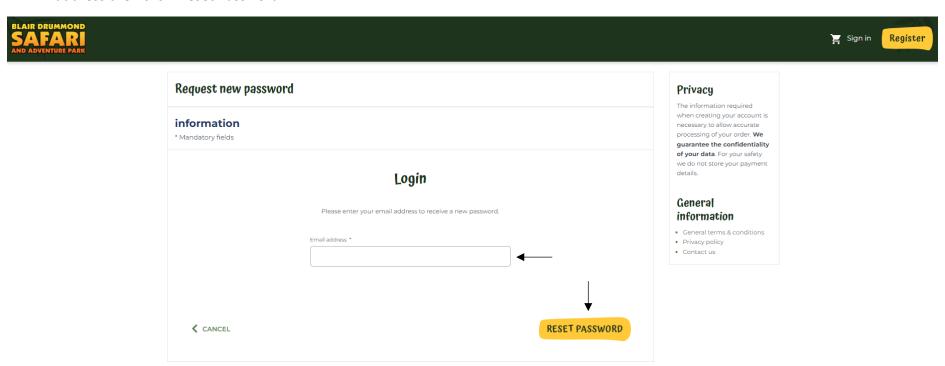
Membership Portal Set-Up

1. Click on the link provided in the email we previously sent you. The below page will open in your browser. Here you will input your email address then click 'Reset Password':



2. Once you select 'Reset Password' this will send an email to the address you previously entered, asking you to set up a new password:

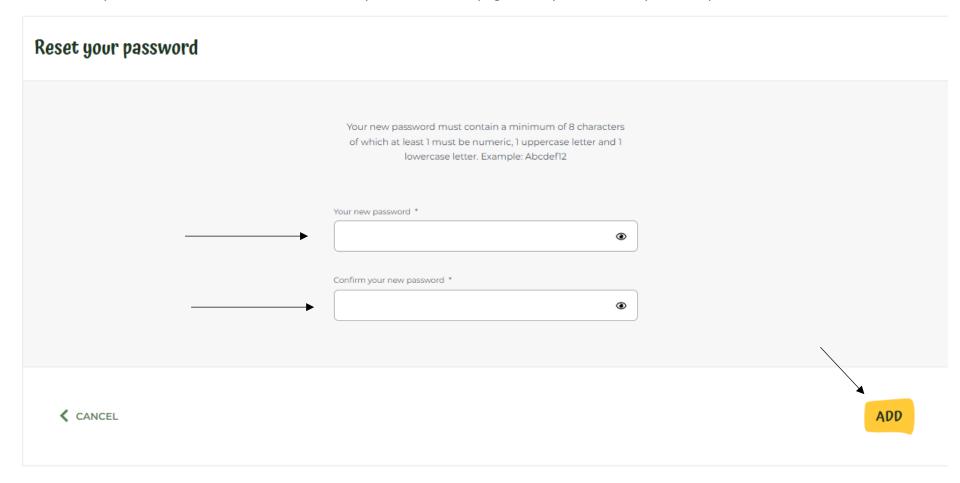


We have received a password change request for your account (). If you did not ask to change your password, please ignore this email and your password will not be changed.

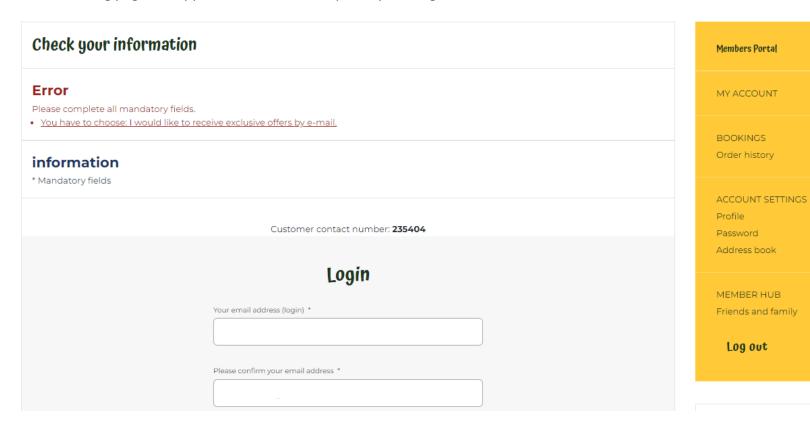
Reset Password

This link remains active for 48 hours. If this links expires, you will need to request a new link by starting the registration process over again.

3. Once you click the link in the email it will take you to the below page. Here you will enter your new password and click the 'Add' button:



4. The following page will appear, scroll down to input any missing information:



5. Once you have amended or input any information, click the 'Save' button at the bottom:

information

* Mandatory fields

Learn more about our data privacy policy.

